DEFINING BUDGET TERMS AND FORMATS

Nutrition Budget and Expenditure Analysis Workshop April 17, 2018

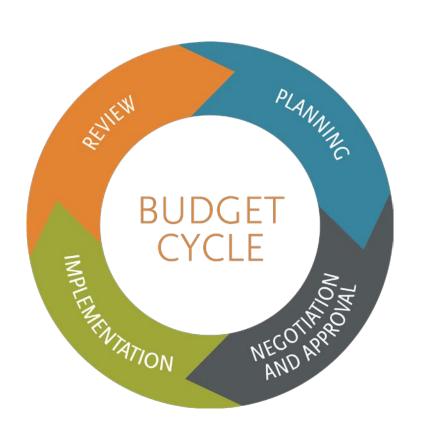
Amanda Pomeroy-Stevens,
JSI/SPRING Research and Evaluation
Advisor







Budget Cycle



- Nearly all countries follow a yearly budget cycle
- Common "years"
 - January December
 - July June
 - October September




Budget Terminology

- Allocations (or Planned Spending, Approved Budget)
- Commitment
- Expenditures (or Spending, Out-turn)
- Disbursement
- On- Budget
- Off-Budget




Formats

On-Budget



Off-Budget







On Budget Formats

He	eading	Source	Mode Of	2014/15 Actual	2015/16 Revised	Total Budget	GoN	Foreign		Prio rity Code	Stra tegy Code
		-3-11-2-	Payment	Payment Expenditure				Grant	Loan	3040	340
370 Ministry of Health				24,531,292	32,623,575	40,563,027	30,973,590	9,589,437	•		
	Ministry of Health and Population			59,405	68,071					P1	07
3700113	Recurrent			59,405	68,071	70,678	70,678				
21111	Salary	GoN	Cash	36,745	43,858	41,817	41,817				
21113	Dearness Allowance	GoN	Cash	1,239	1,368	1,440	1,440				ļ
21119	Other Allowance	GoN	Cash	83	427	450	450				ļ
21121	Clothing	GoN	Cash	773	855	900	900				
22111	Water and Electricity	GoN	Cash	1,248	1,145	4,104	4,104				ŀ

SUMM	ARY BY MDAs						
NO	CODE	MDA	TOTAL PERSONNEL	TOTAL OVERHEAD	TOTAL RECURRENT	TOTAL CAPITAL	TOTAL ALLOCATION
1.	0521	FEDERAL MINISTRY OF HEALTH	217,472,115,158	3,940,432,929	221,412,548,087	28,650,342,987	250,062,891,075
			217,472,115,158	3,940,432,929	221,412,548,087	28,650,342,987	250,062,891,075
SUMM	ARY BY FUNDS	`					
NO	CODE	FUND					TOTAL
NO	CODE	TOND					ALLOCATION
1.	021	MAIN ENVELOP - PERSONNEL					217,472,115,158
2.	022	MAIN ENVELOP - OVERHEAD					3,940,432,929
3.	031	CAPITAL DEVELOPMENT FUND MAIN					28,650,342,987
							250,062,891,075



On Budget Formats

Vote Function: 08 05 Pharmaceutical and other Supplies

Project 1141 Gavi Vaccines and HSSP

UShs Thousand Coutputs (Quantity and Location) Outputs by End Dec (Quantity and Location) Output by End Dec (Quantity and Location) Os 05 76Purchase of Office and 35 new districts have email The Computers have been 35 new	districts have email			
1		·		
ICT Equipment, including connectivity delivered by UNICEF at NMS connec software and pending e-mail connectivity				
Total 100,000 0	148,000			
GoU Development 0 0	0			
External Financing 100,000 0	148,000			
Heading Source Mode Of Actual Registed Total Bud	dget GoN	Fore	Foreign	
Source Mode Of Actual Revised Payment Expenditure		Grant	Loan	
230101 GEFMAT- General Direct 112 3,032				
22411 Consultancy and Services Expenses 19,828 35,337	26,333 18,0	068 8,265		
GoN Cash 5,452 8,483	18,068 18,0	068		
222201 Norway - General Direct 714 1,389	0.005			
230101 GEFMAT- General Direct 13,662 25,485 22511 Employee Training GoN Cash 2,300	8,265 1,000 1,0	8,265 000		
22512 Skill Development and Awareness Training Program 6,176	1,000			



On Budget Formats

HEAD 46/01 MINISTRY OF HEALTH - HUMAN RESOURCE AND ADMINISTRATION

Programmes under this Head will be accounted for by the					
Permanent Secretary, Ministry of Health	Approved Estimates	Supplementary Estimates or Savings Declared	Total Authorised	2017	
	ZMW	ZMW	ZMW	ZMW	
01 Administration					
Programme: 5000 Personal Emoluments					
Activities:					
001 Salaries Division I	152,497,734	-	152,497,734	184,395,064	
002 Salaries Division II	18,140,122	-	18,140,122	21,696,511	
003 Salaries Division Ⅲ	8,483,842	-	8,483,842	10,147,108	
005 Other Emoluments	9,785,399	-	9,785,399	38,024,952	
007 Recruitment of Health Workers	73,863,532	-	73,863,532	137,000,000	
Programme Total	262,770,629	-	262,770,629	391,263,635	



Notes to Remember

- Try to align you analysis to provide results during formulation of the next year's budget
- Ensure the data you are gathering is all from the same year of analysis
- Get familiar with the terms you see in your budget of interest to ensure you are pulling the right data
- Make sure you know how expenditures, personnel, and sub-national transfers are documented in national budgets.

